

Step by step guide

How Credit Transfer and Equivalency Test works

Transfer students, Erasmus and Pannonia participants



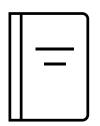
Bence Fazekas – International Relations and Mobility Office Associate

Some basic facts about how the credit transfer works

- I. Equivalency test:
 - The inspection to the curriculums of the subjects, at least a 75% match is required in order to be accepted
- **II.** Credit transfer/recognition:
 - The step after the accepted equivalency test

II,b. Optional subject transfer

No equvivalency test is required



Only for Erasmus and Pannonia students:

You have to follow two important deadlines if you want to transfer credits

For Fall: April 15th and For Spring: November 15th

If you submit your requests later the credits will NOT be recognized to your "mobility semester"!

Some further information can be found <u>Here</u>, please note some of this can be outdated!

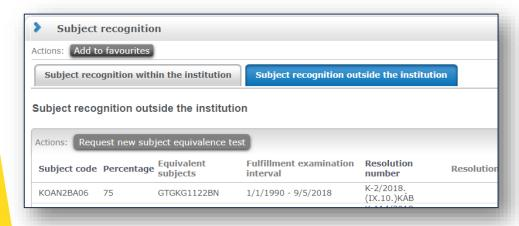


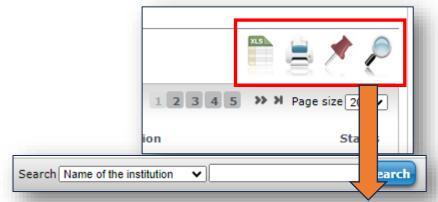
Based on the Requirement System for Students §59 / Hallgatói Követelmény Rendszer §59

How to search for existing equivalency test:

You can find all the accepted and rejected tests in your Neptun:

Information-> Subject Recognition -> Subject recognition outside the institution





On the right side you can search for subjects with the "magnifying glass"; you can search for the "name of the institution" or "subject code (BBU)"

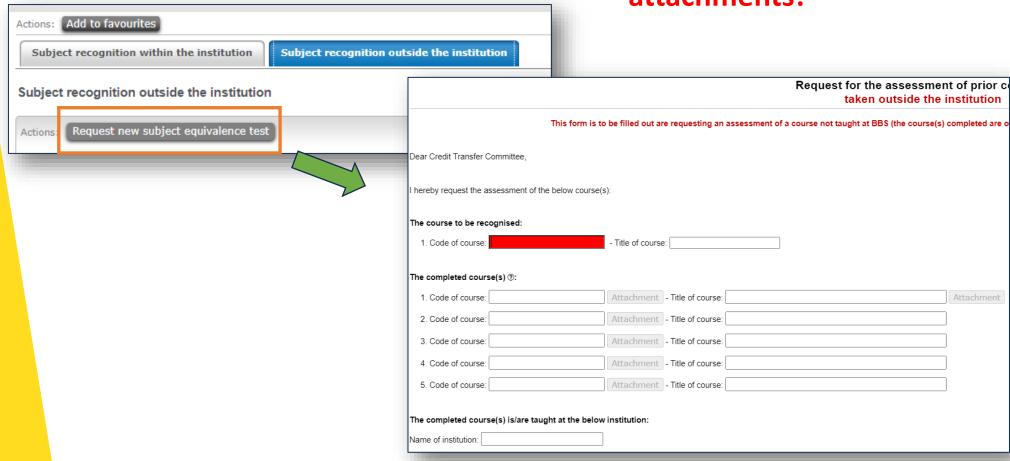
For example, if you have completed a subject at the University of Kempten (Germany) you can filter for only subjects from Kempten

If you have found the subject you would like to transfer, and the test is accepted you can proceed to credit transfer request, Slide #5

What to do if you cannot find anything about your subject:

How to submit a new equivalency test:

The curriculum of the assessed subject must be uploaded in the attachments!



Once the decision have been made to your equivalency test:

 Elutasított/Rejected (the reasons will be provided in the neptun message)

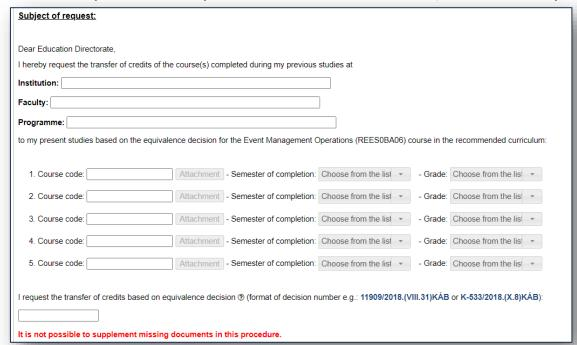


Unfortunately there is no option for *re-examination!*

Elfogadott/Accepted



You can submit your requests in your neptun -> Studies -> Curriculum -> "..." select, list -> Select the subject you got the equivalency decesion for -> "+" at the end of the line -> Submit request -> Request for credit transfer (based on equivalence)



You have to upload your Transcript of records from your previous studies!



Once you have submitted your requests if any problems *occours* please contact your **Faculty Student Services Office / HÜCS, since they handle all the requests.**

You can find the links for all the faculty SSO/HÜCS here:

- PSZK/FFA
- KKK/FIMB
- KVIK/FCHT

On the top right corner you can change the language to English.

Thank you for your Attention!

